Watchers aren't notified when an issue is updated

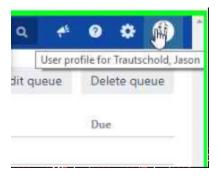
When someone is a watcher and they aren't notified when the issue is updated, use this guide to solve the problem.

Modify the person's notification settings

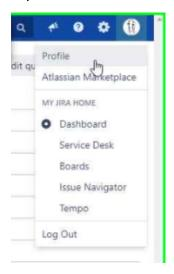
Follow the attached guide to modify user settings so that users may receive emails when they are watchers on an issue.

Steps

Step 1: Left click on profile icon in top right corner.



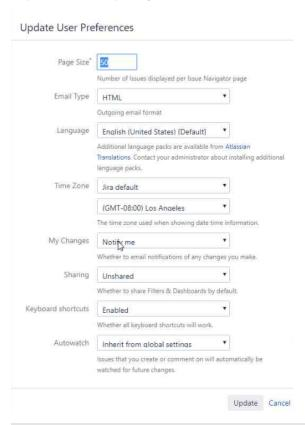
Step 2: Left click on "Profile."



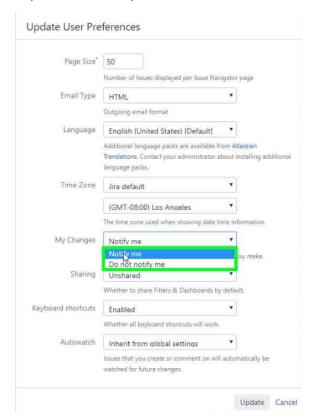
Step 3: Left click on "Edit" on field "Preferences."



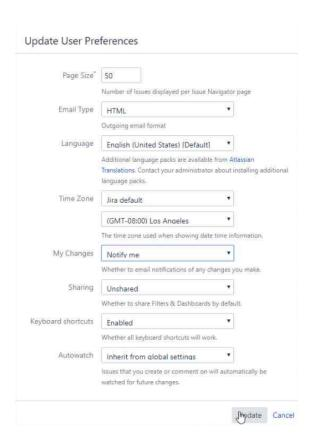
Step 4: Left click on "My Changes."



Step 5: Left click on "Notify me."



Step 6: Left click on "Update."



Related articles

- Jira JQL query cheat sheet Configuring Dashboards Adding and customizing gadgets Jira How-to
- Searching for Issues Jira How-to
 Saving your search as a filter Jira How-to